MARKET WRAP

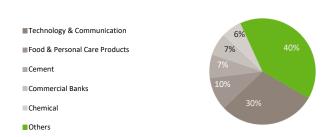


KSE-100 Index		KSE-All Index		KSE-30 Index		KMI-30 Index		KMI-All Index	
379 mn	▲ 1.95%	676 mn	▲ 2.17%	101 mn	1.97%	164 mn	1.77%	417 mn	▲ 2.22%
62,052.23	1,188.61	41,568.01	883.39	20,677.21	398.50	104,072.4	1,813.70	30,325.24	658.86

Market Summary

The stock market on Thursday surged over 1188 points and closed the session in the green zone amid fresh liquidity is being injected as the market is about to enter in a new year coupled with expecting interest rates to decline in 2024. The Benchmark KSE-100 index made an intraday high and low at 62,750.77 (1,887.15 points) and 61,092.27 (-228.65 points) respectively while closed at 62,052.23 by gaining 1,188.61 points. PKR in today's interbank appreciated by Rs 0.58814 against USD and closed at Rs 281.9317. The value of shares traded during the day was Rs20.27 billion. Market capitalization stood at around Rs8.986 trillion. Overall, trading volumes for the day increased to 676.1 million shares compared with Wednesday's tally of 668.4 million. KEL was the volume leader with 62.9 million shares, losing Rs0.13 to close at Rs4.76. It was followed by WTL with 46.2 million shares, losing Rs0.01 to close at Rs1.42 and FFL with 43.1 million shares,losing Rs0.37 to close at Rs10.88.

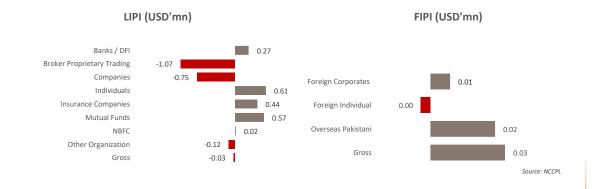
Overall Sector Turnover (%)



Source: PSX



Source: PSX



PORTFOLIO INVESTMENTS (SECTOR WISE)



(USD' mn)

		Cement	Banks	Fertilizer	Food	E&P	ОМС	Power	Tech	Textile	Others	Gross
	Banks / DFI	-0.01	0.24	-0.36	-0.01	-0.14	-0.15	0.13	-0.04	-0.10	0.72	0.27
	Broker Proprietary Trading	-0.13	-0.36	-0.01	-0.09	-0.07	-0.06	0.02	0.03	-0.01	-0.39	-1.07
	Companies	0.14	0.17	-0.12	-0.09	0.27	0.16	0.10	-0.38	-0.07	-0.90	-0.75
LIPI	Individuals	-0.51	-0.12	-0.04	0.11	-0.56	-0.17	-0.22	0.40	0.02	1.70	0.61
Portfolio	Insurance Companies	0.43	0.13	0.32	-0.01	0.39	0.38	-0.88	-0.00	0.02	-0.34	0.44
	Mutual Funds	0.11	0.06	0.10	0.06	-0.04	0.01	0.13	-0.05	0.11	0.08	0.57
	NBFC	0.00	0.00	0.00	0.00	0.00	-0.00	0.01	-0.00	-0.00	0.00	0.02
	Other Organization	-0.03	-0.25	-0.05	-0.02	-0.05	-0.00	0.07	0.04	0.00	0.18	-0.12
	LIPI Total	-0.01	-0.13	-0.16	-0.05	-0.21	0.16	-0.64	-0.01	-0.02	1.04	-0.03

(USD' mn)

		Cement	Banks	Fertilizer	Food	E&P	ОМС	Power	Tech	Textile	Others	Gross
FIPI Portfolio	Foreign Corporates	0.06	0.18	0.21	0.01	0.19	-0.02	0.33	0.14	0.04	-1.13	0.01
	Foreign Individual	0.00	-	-	-	-	-	-0.00	-	-	-0.00	-0.00
	Overseas Pakistani	-0.05	-0.05	-0.05	0.03	0.02	-0.14	0.31	-0.13	-0.02	0.10	0.02
	Total	0.01	0.13	0.16	0.05	0.21	-0.16	0.64	0.01	0.02	-1.04	0.03

Source: NCCPL

INSIDER TRANSACTIONS

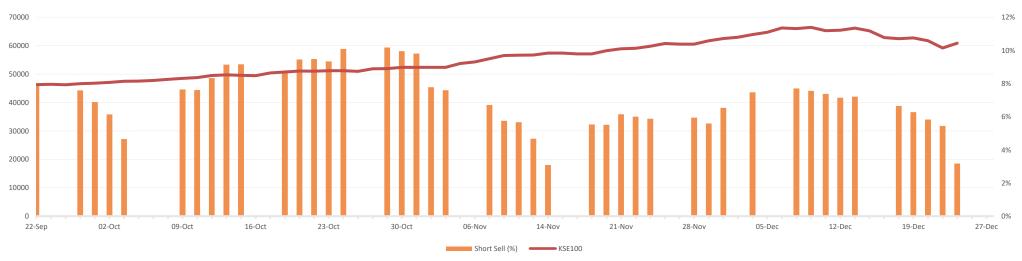


Sr. No.	Transaction Date	Symbol	Insider Name	Designation	Buy	Sell	Avg. Rate	Net Shares	Net Value
1	28/Dec/23	TICL	Mrs. Qaiser Shamim Khan	Non-Executive Director	-	-	0.00	-	-

FUTURES OPEN INTEREST



KSE-100 VS % Short Sell Of Total Open Interest



Friday, December 27, 2023

Top 10 Short Sold Scrips	Short Sell Volume ('000)	% Of Open Interest	% Of Free Float	Last Day Short Sell Vol. ('000)	Change (%)
TREET-DECB	1,308	81.60%	1.63%	1,717	23.8% ▼
PSMC-DEC	138	24.70%	0.63%	94	46.1% ▲
ATRL-DEC	244	18.58%	0.57%	361	32.3% ▼
SNGP-DEC	288	13.85%	0.10%	311	7.4% ▼
NRL-DEC	134	10.27%	0.51%	124	8.3% ▲
UNITY-DEC	2,072	6.81%	0.50%	2,130	2.7% ▼
PRL-DEC	961	5.53%	0.43%	747	28.7% ▲
FFBL-DEC	191	4.44%	0.04%	208	8.2% ▼
DGKC-DEC	#N/A	#N/A	#N/A	154	#N/A
KOSM-DEC	#N/A	#N/A	#N/A	497	#N/A

This report has been prepared by Abbasi & Company (Private) Limited and is provided for information purposes only. Under no circumstances, this is to be used or considered as an offer to sell or solicitation of any offer to buy. While reasonable care has been taken to ensure that the information contained therein is not untrue or misleading at the time of publication, we make no representation as to its accuracy or completeness and it should not be relied upon as such. From time to time, Abbasi & Company (Private) Limited and or any

DISCLAIMER

of its officers or directors may, as permitted by applicable laws, have a position, or otherwise be interested in any transaction, in any securities directly or indirectly subject of this report. This report is provided only for the information of professional advisers who are expected to make their own investment decisions without undue reliance on this report takes no account of the investment objectives, financial situation, and needs of investors, who should seek further professional advice or rely upon their own judgment and acumen before making any investment. The views expressed in this report are those of Abbasi & Company (Private) Limited Research Department and do not necessarily reflect those of the company or its directors. Abbasi & Company (Private) Limited as a firm may have business relationships, including investment—banking relationships, with the companies referred to in this report. Abbasi & Company (Private) Limited does not act as a market maker in the securities of the subject company. Abbasi & Company (Private) Limited or any officers, directors, associates or close relatives do not have a financial interest in the securities of the subject company to an amount exceeding 1% of the value of the securities of the subject company (Private) Limited or any officers, directors, associates or close relatives are not currently serving or have served in the past three years as a director or officer of the subject company. Abbasi & Company (Private) Limited or any officers, directors, associates or close relatives are not currently serving or have served in the past three years as a director or officer of the subject company. Abbasi & Company (Private) Limited or any officers, directors, associates or close relatives are not currently serving or have served in the past 12 months. The subject company currently is not, or during the 12-month period preceding the date of publication or distribution of this report, was not, a client of Abbasi & Company (Private) Limited. We have not managed or co-manag

VALIDITY OF THE PUBLICATION OR REPORT

The information may be subject to change without notice, its accuracy is not guaranteed, it may be incomplete or condensed and it may not contain all material information concerning the company, jurisdiction or financial instruments referred to in this report. The valuations, opinions, estimates, forecasts, ratings or risk assessments herein constitutes a judgment as of the date of this report and were based upon several estimates and assumptions and are inherently subject to significant uncertainties and contingencies. It can be expected that one or more of the estimates on which the valuations, opinions, estimates, forecasts, ratings or risk assessments were based will not materialize or will vary significantly from actual results. Therefore, the inclusion of the valuations, opinions, estimates, forecasts, ratings or risk assessments described herein is not to be relied upon as a representation and/or warranty by Abbasi & Company (Private) Limited and/or its other associated and affiliated companies, that:

- I. Such valuations, opinions, estimates, forecasts, ratings or risk assessments or their underlying assumptions will be achieved, and
- II. There is any assurance that future results or events will be consistent with any such valuations, opinions, estimates, forecasts, ratings or risk assessments stated therein

DEFINITION OF TERMS

TP	Target Price	DDM	Dividend Discount Model	FCF	Free Cash Flows
FCFE	Free Cash Flows to Equity	FCFF	Free Cash Flows to Firm	DCF	Discounted Cash Flows
PE	Price to Earnings Ratio	PB	Price to Book Ratio	BVPS	Book Value Per Share
EPS	Earnings Per Share	DPS	Dividend Per Share	ROE	Return of Equity
ROA	Return on Assets	SOTP	Sum of the Parts	JPB	Justified Price to Book

Ratings are updated to account for any development impacting the economy/sector/company, changes in analysts' assumptions or a combination of these factors.

VALUATION METHODOLOGY

To arrive at our Target Price, Abbasi & Company (Private) Limited uses different valuation methods which include:

- I. Discounted Cash Flow Model
- II Dividend Discount Model
- III. Relative Valuation Model
- IV. Sum of Parts Valuation

PREPARED BY

Haroon Abdul Razzaq Phone: (+92) 42 38302028

Ext: 116

Email: haroon@abbasiandcompany.com

RESEARCH DEPARTMENT

6 - Shadman, Lahore Phone: (+92) 42 38302028; Ext: 116, 117 Email: research@abbasiandcompany.com

web: www.abbasiandcompany.com

HEAD OFFICE

6 - Shadman, Lahore Phone: (+92) 42 38302028

Email: support@abbasiandcompany.com web: www.abbasiandcompany.com